YR1 POSITION AND DIRECTION KNOWLEDGE ORGANISER

Key Concepts

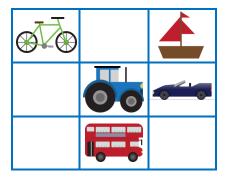
describe position, direction and movement, including whole, half, quarter and threequarter turns.

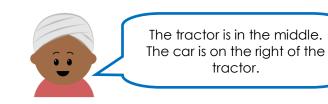
Key Vocabulary

- Left/ Right
- Top/Middle/Bottom •
- Above/ Below/ Under
- On top
- In front of
- Between
- Around
- Near
- Close
- Up/Down
- Forwards/ Backwards .
- Inside/Outside
- Whole, half, quarter, threequarter turns
- Clockwise/Anti-clockwise
- Position
- Direction
- Motion

Position

Children need to use language to answer questions and describe positions of objects relative to other things. For example:





Direction

From this language the children can describe how an object will need to move to get to another place. It is important to take note of the direction the object is facing.

tractor.

The bus needs to move forwards 1 and up 2 to get to there boat.





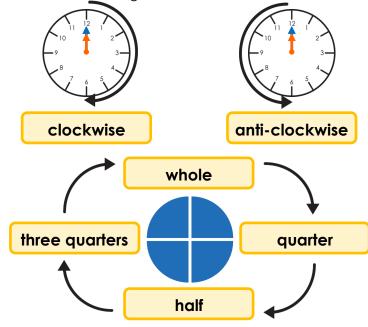
© Copyright Deepening Understanding LTD 2020

Photocopiable for educational purposes only

Movement

 $\hat{\textcircled{O}}$

Movement describes turns and uses knowledge of time and fractions to support language development and understanding.



This can then be used to help describe how something has turned.

